

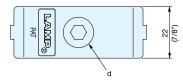
DROP-IN TYPE CORNER CONNECTOR

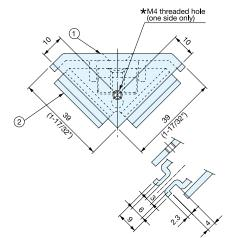
PJ-60A, PJ-80A



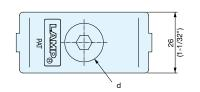
- Unique drop-in design saves frame assembly
- Automatic self-aligning, just tighten screw to connect frames.
- Ideal for assemblies where slide-in method is not practical.
- M4 threaded hole provided on AT type for panel installation.
- PJ-60A is designed for 6 mm single slot
- PJ-80A is designed for 8 mm single slot frames.

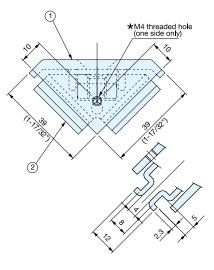
PJ-60AT (For 6mm slot frame)

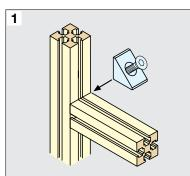




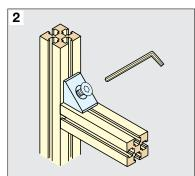
PJ-80AT (For 8mm slot frame)







1. Simply insert PJ fastener into the slot.



2. Tighten flat head screw with allen key.

| No. | Part Name | Material | Finish | |
|-----|-----------|----------------|----------------------|--|
| 1 | Cover | Aluminum Alloy | Silver | |
| 2 | Clamp | Steel | Yellow Zinc Chromate | |

| Item No. | *Threaded Hole | d | Weight (g) | Box (pcs) | Carton (pcs) |
|----------|----------------|-----------|------------|-----------|--------------|
| PJ-60A | Without | M6 × 16 | 36 | 40 | 400 |
| PJ-60AT | M4 | | | | |
| PJ-80A | Without | - M8 × 16 | 96 | 20 | 240 |
| PJ-80AT | M4 | | | | |