CATCHES & LATCHES



MAGNETIC TOUCH LATCH



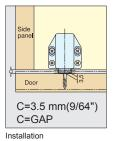


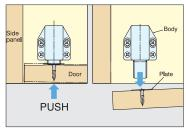


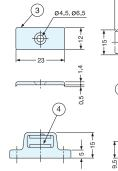


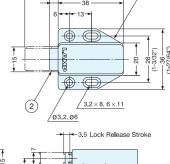
- · Push to latch/unlatch.
- · Eliminates need for handles or knobs.
- Only white and brown RoHS compliant.
 Note: Allow a 3.5 mm (9/64") gap between door and cabinet frame for pushing room.











--- 43.5 ---(1-23/32")

|--|

Item No.	RoHS	Magnetic Force (kg)	Weight (g)	Box (pcs)	Carton (pcs)
ML-80/WHT	Yes	1.6 (3.5 lbs)	22	20	400
ML-80/BRN					
ML-80/BLK	No				

No.	Part Name	Material	Finish/Color	
1	Body	ABS	White (WHT), Brown (BRN), Black (BLK)	
2	Latch	Steel	Yellow Zinc Chromate	
3	Counterplate	Sieei	Tellow Ziric Chilomate	
4	Magnet	Ferrite	-	

MAGNETIC TOUCH LATCH (LONG STROKE)





ML-120

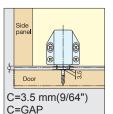


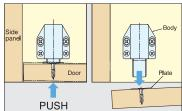
Closed position (ML-120/WHT)

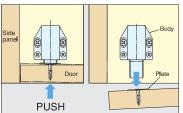
Installation

Opened position (ML-120/BRN)

Opened position (ML-120/BLK)



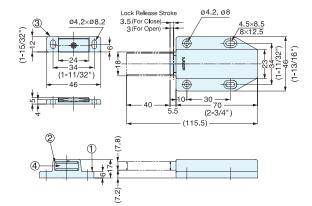




Item No.	Magnetic Force (kg)	Weight (g)	Box (pcs)	Carton (pcs)
ML-120/WHT				
ML-120/BRN	2.4 (5.3 lbs)	53	20	240
ML-120/BLK				

- Long stroke for medium size doors.Push to latch/unlatch.

- Eliminates need for handles or knobs.
 Note: Allow a 3.5 mm (9/64") gap between door and cabinet frame for pushing room.
- · CPSIA Compliant for furniture.



١	No.	Part Name	Material	Finish/Color	
	1	Body	ABS	White (WHT)/Brown (BRN)/Black (BLK)	
	2	Latch	Steel	Yellow Zinc Chromate	
	3	Counterplate	Sieei		
	4	Magnet	Ferrite	-	