LOCKS

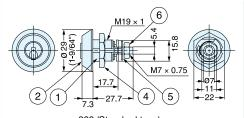


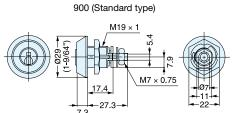
SHEET METAL CAM LOCK



900







900MK (Master key type)

Ø19.1

when ordering.

• Brass cylinder cam lock. Reversible key.

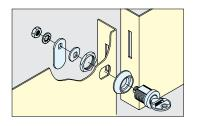
90 degree cam rotation.
Key is removable in locked position only. (Key works as a knob in unlocked position.) 1 million key changes available. Please specify keyed alike or keyed differently

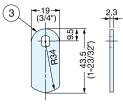
Master key type available at surcharge.

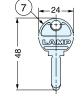
(Maximum 2,520 key changes per master key.)

Cut Out Dimensions (Standard type)

Cut Out Dimensions (Master key type)







No. Part Name

Key

Item No.	Key Changes	Keys Included	Weight (g)	Box (pcs)	Carton (pcs)
900	1 million (2520/1Master Kev)	2	120	12	60
900MK (with Master key)	1 million (2020/ milaster Key)				

No. Part Name		Material	Finish		
1	Body	Brass	Chrome		
2	Ring				
3	Cam	Steel	Yellow Zinc Chromate		
4	Hex Nut		Yellow Zinc Chromat		
(5)	Washer		Nickel		
6	Hex Nut		Yellow Zinc Chromate		
(7)	Kev	Brass	Nickel		

SHEET METAL CAM LOCK

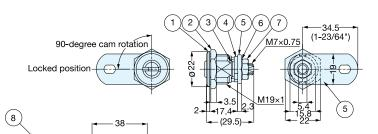




SN-711-8

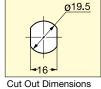








- 90 degree cam rotation.
- Key is removable in locked position only.
- 1,500 key changes available. Keyed differently is available by special order only.
- * Extreme pressure on key when in unlocked position may cause damage to the lock.



Finish/Color

Nickel

1	Body	Brass	Chrome	
2	Large Hex Nut	Steel	Yellow Zinc Chromate	
3	Ring	304 Stainless Steel	Plain	
4	Cam		Chromate	
⑤	Plate	Steel		
6	Washer	Steel		
7	Small Hex Nut		Yellow Zinc Chromate	
8	Cover	ABS	Black	

Brass

Material

Item No.	Key Changes	Keys Included	Weight (g)	Box (pcs)	Carton (pcs)
SN-711-8	1500	2	77	50	150

9

LAMP SN