

TWIN WHEEL CASTER (PLATE TYPE)



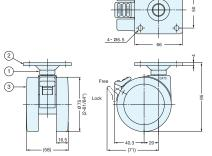




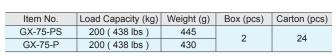


GX-75-PS, P





| Heavy duty | y and low profile. |
|--------------------------------|------------------------|
| Twin whee | I caster with excellen |
| stability. | |



| | No. | Part Name | Material | Finish | |
|---|-----|----------------|----------------|---------------|--|
| | 1 | Body | Aluminum Alloy | Polished | |
| ĺ | 2 | Mounting Plate | Steel | Zinc Chromate | |
| | 3 | Wheel | Polyamide | Black | |

TWIN WHEEL CASTER (NON-SWIVEL)



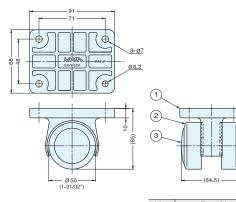












- Non-swivel (fixed) caster.
 Heavy duty and low profile.
 Twin wheel caster with exc.
- Twin wheel caster with excellent stability.
- Use in combination with GX-W50GN12, GN16 or GP (Swivel Type) for easy handling.

| Item No. | Load Capacity (kg) | Weight (g) | Box (pcs) | Carton (pcs) |
|----------|--------------------|------------|-----------|--------------|
| GX-W50K | 200 (441 lbs) | 300 | 2 | 48 |

| No. | Part Name | Material | Finish |
|-----|-----------|----------------|----------|
| 1 | Body | Aluminum Alloy | Polished |
| 2 | Wheel | Polyacetal | Black |
| 3 | Cover | Polyamide | DIACK |

TWIN WHEEL CASTER (THREADED BOLT & PLATE)



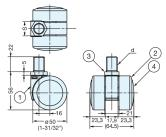




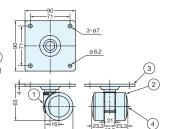
GX-W50GN12, GN16, GP



GX-W50GN12, GN16 (Threaded bolt type)



GX-W50GN12, GN16



GX-W50GP

- Swivel type, heavy duty and low profile.
- Twin wheel caster with excellent stability.
- Use in combination with GX-W50K
- (Non-swivel type) for easy handling.Threaded bolt or plate type available.

(1-31/32")

| Item No. | d | S | Load Capacity (kg) | Weight (g) | Box (pcs) | Carton (pcs) |
|------------|------------|----|--------------------|------------|-----------|--------------|
| GX-W50GN12 | M12 x 1.75 | 19 | 200 (441 lbs) | 208 | 4 | 80 |
| GX-W50GN16 | M16 x 2.0 | 21 | | 223 | | |
| GX-W50GP | - | - | | 420 | 2 | 40 |

| | No. | Part Name | Material | Finish |
|---|-----|--------------------------------------|----------------|----------------------|
| _ | 1 | Body | Aluminum Alloy | Polished |
| 1 | 2 | Wheel | Polyacetal | Black |
| | 3 | Threaded Bolt Mounting Plate (GP) | Steel | Yellow Zinc Chromate |
| | 4 | Cover | Polyamide | Black |