LID SUPPORTS



HEAVY DUTY LID STAY





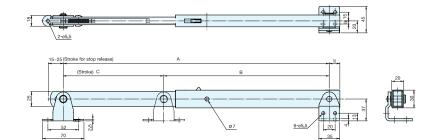


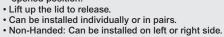


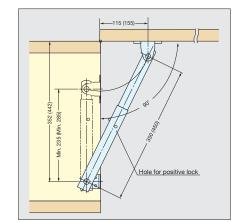












Measurements above in () are for LB-S450. *Lid stay must be installed parallel to the sidewall.

Material	Finish
304 Stainless Steel	Satin

Item No.	(A)	В	С	Load Capacity (kg)	Weight (g)	Box (pcs)	Carton (pcs)
LB-S350	350 (13-25/32")	230 (9-1/16")	120 (4-23/32")	133 (293 lbs)	745	5	20
LB-S450	450 (17-25/32")	280 (11-1/32")	170 (6-11/16")	97 (214 lbs)	865	5	

HEAVY DUTY MULTI-ANGLE LID STAY







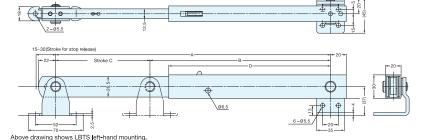




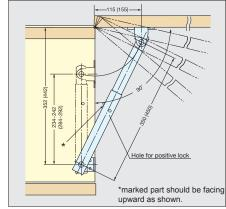
LBTS







- Ratchet stay holds lid at multiple angles.
 Fully lift up lid to release.
 Can be installed individually or in pairs.
 Handed left or right.



Measurements above in () are for LBTS-450R. *Lid stay must be installed parallel to the sidewall.

Finish

Material

						304 Stainless Steel		Satin		
Item	n No.		0	5	Stop	Load Capacity	Weight	Box	Carton	
Left	Right	(A)	В	C	D	Positions	(kg)	(g)	(pcs)	(pcs)
LBTS-350L	LBTS-350R	350 (13-25/32")	230 (9-1/16")	120 (4-23/32")	206 (8-7/64")	4	70 (154 lbs)	715	- 5	20
LBTS-450L	LBTS-450R	450 (17-25/32")	280 (11-1/32")	170 (6-11/16")	256 (10-5/64")	6	70 (134 105)	820		