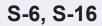


## **LID STAY**



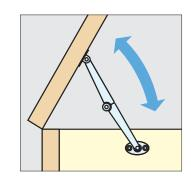


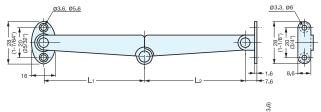


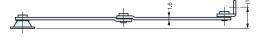


- Not load bearing keeps lids from over extending.
  Can be installed individually or in pairs.
  Handed: Specific left and right hand mounting.









	Item No.		1.	1.	Weight (g)	Box (pcs)	Carton (pcs)
	Left	Right	L1	L <sub>2</sub>	weight (g)	DOX (pcs)	Carton (pcs)
	S-6L	S-6R	53 ( 2-3/32" )	53 ( 2-3/32" )	20	100	1000
ĺ	S-16R	S-16L	67 (2-41/64")	67 (2-41/64")	31	100	1000

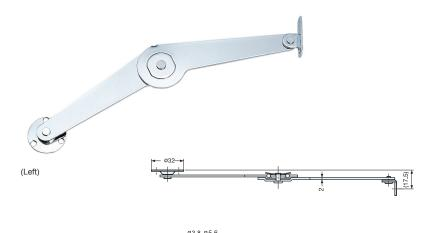
Material	Finish
Steel/Brass/Nylon (washer)	Chrome

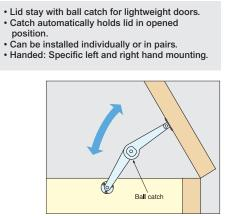
## LID STAY (W/CATCH)





**S-20** 





026	93.3, 06
	1.6 1.6 7.6

Item No.		Weight (g)	Box (pcs)	Carton (pcs)	
Left	Right	vveignt (g)	Box (pcs)	Carton (pcs)	
S-20L	S-20R	125	40	160	

Material	Finish	
Steel, Brass, Nylon (washer)	Chrome	