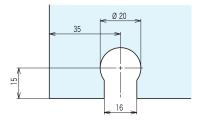
GLASS DOOR CAM LOCK (MILLION LOCK SERIES)

GS-GL5

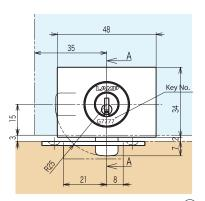


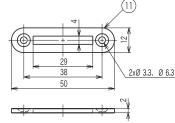
- Cylinder lock for Glass swing door.
 Designed to match aesthetically with the GS-GH5 glass hinge and GS-GB5 bracket.
 Reversible key. Turn the key 90° to lock and unlock. Key can only be removed when locked.
- only be removed when locked.
 Dimple key with up to 1 Million key changes. Master key system available at surcharge (Max. 2,520 key changes/ master key.).
- · Keys can be shared with other Million Lock Series.

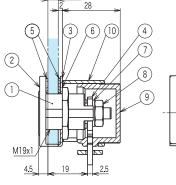


Cut Out Dimension

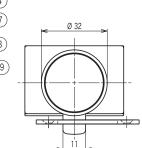
A-A dimension

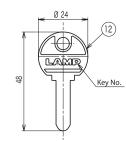






~8





No.	Part Name	Material	Finish
1	Body	Brass	24K Oald Distant
2	Front Plate	Zinc Alloy	24K Gold Plated, Chrome,Black
3	Back Plate		
4	Lock Plate	304 Stainless Steel	Mirror
5	Rubber Washer	Chloroprene Rubber	Black
6	Hex Nut	Steel	Silver
7	Washer		
8	Hex Nut		
9	Cover	Polypropylene	Black
10	Ring		
1	Strike	Steel	24K Gold Plated, Chrome,Black
12	Key	Brass	Nickel

1-800-562-5267 (U.S.A. Only)

Item Name	Glass Thickness(mm)	Finish
GS-GL5-CR	3/16~5/16" (5~8)	Chrome
GS-GL5-GP		Gold Plated
GS-GL5-BL	(5~6)	Black
		Biddix

HINGES

www.sugatsune.com