

· Push to open/close.

pushing room.

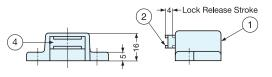
Stroke 8.5

5.5

3.1×13 STEEL

• Note: For overlay door, allow a 4 mm (5/32") gap between door and cabinet frame for

> 30.5 —25



					No.	Part Name	Material	Finish/Color
					1	Body	ABS	White, Brown
Item No.	Magnetic Force (kg)	Weight (g)	Box (pcs)	Carton (pcs)	2	Latch	Steel	Nickel
ML-30S/WHT	1.2 (2.6 lbs)	22.5	50	750	3	Counterplate		
ML-30S/BRN					4	Magnet	Ferrite	-

MAGNETIC TOUCH LATCH

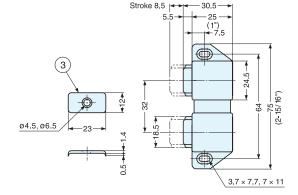
00

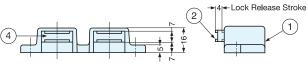
ML-30W/WHT



Push to open/close.

 Note: For overlay door, allow a 4 mm (5/32") gap between door and cabinet frame for pushing room.





					No.	Part Name	Material	Finish/Color
					1	Body	ABS	White, Brown
Item No.	Magnetic Force (kg)	Weight (g)	Box (pcs)	Carton (pcs)	2	Latch	Steel	Nickel
ML-30W/WHT	1.2 (2.6 lbs)	42	30	450	3	Counterplate		
ML-30W/BRN					4	Magnet	Ferrite	-

0

0

ML-30W/BRN

www.sugatsune.com



ML-30S